A complete guide to

mtico flooring

amtico

SPACIA / FORM / SIGNATURE



A complete guide to Antico flooring

Welcome...

At Amtico we create stunning luxury vinyl tiles for the home you love. Want a new look for your kitchen, a border for your hall, or a contemporary finish for your bedroom?

You'll find your dream floor right here.

Because every space is different, we have three inspirational collections to choose from. Spacia provides elegant, effortless flooring. Form is an enduring collection of textured wood and stone products. Whilst our Signature collection gives you versatility and choice through the many unique laying patterns. Whether you keep it simple or add borders and motifs, we'll guide you every step of the way to help you create your perfect floor.

Browse our brochure and find out what makes us Uniquely Amtico.





Contents.

Amtico Guide

An introduction to Amtico flooring.

- **06.** Why Amtico?
- 08. 8 reasons to love Luxury Vinyl Tiles
- 10. Always Amtico
- 11. Designed & made in Britain
- 12. Personalise your Amtico
- 14. Stripping made easy
- 16. Borders
- 17. Motifs
- 18. Room Visualiser
- 19. Order samples
- 20. Hand-picked retailers
- 22. Amtico collections

Amtico Spacia

Effortless, stylish flooring.

- 24. Introduction to Spacia
- 28. Wood
- 48. Stone
- 62. Abstract
- 72. Laying Patterns
- 74. Stripping
- 76. Shapes & Sizes

Amtico Form

Rich with rustic textures and embosses.

- 78. Introduction to Form
- 82. Wood
- 88. Parquet
- 94. Emboss
- 100. Ceramic
- 106. Laying Patterns
- 107. Stripping
- 108. Shapes & Sizes

Amtico Signature

A beautiful, premium collection with endless possibilities.

Signature

- 110. Introduction to Signature
- 118. Wood
- **132.** Stone
- 146. Abstract
- 156. Laying Patterns
- 162. Borders
- 164. Motifs
- 166. Stripping
- 238. Shapes & Sizes

Designers' Choice

- 168. Introduction to Designers' Choice
- 172. Castel Weave
- 176. French Weave
- 180. Muralist
- 184. Cubist
- 186. Basket Weave
- 192. Parquet
- **198.** Woven
- 202. Pleat
- 208. Flagstone
- 214. Random Stone
- 218. Arrow
- 222. Key Stone

Décor

- 226. Introduction to Décor
- 230. Geo
- 234. Corona
- 242. Caring for your Amtico floor

Why Amtico?

Your home and the spaces within it should be unique to you. With an unrivalled choice of quality, British-made flooring, every space truly can be different with Amtico – the original manufacturer of LVT.

Amtico is:

Scuff and stain resistant

Waterproof

Comfortable underfoot

Quiet

Low maintenance

Hygienic

Underfloor heating compatible

Amtico Form Mineral in Broken Bond laying pattern with Concrete Pale stripping

1 Unrivalled choice

With Amtico you have an unrivalled choice of long-lasting Wood, Stone or Abstract flooring. Through our adaptable collections you can mix and match laying patterns or experiment with borders and motifs to give you endless combinations.

3 Quantum Guard

Amtico uses the industry's most technically advanced layering system. The world-leading Multiple Performance System gives underfoot comfort and high resistance to wear and its crowning feature is our new urethane layer, Quantum Guard. Not only does it eliminate the need to polish but it also enhances durability and is easy to clean.

Designed & made in Britain

Design talent, innovative manufacturing processes and precise craftsmanship are at the heart of Amtico. With a solid reputation for expertise and skill, our luxury flooring is crafted at our specialist factory in Coventry, England, and known around the world for its genuine provenance and quality.

A Bevelled edges

All Amtico planks and tiles are finished with bevelled edges. Each edge is precisely chamfered, so when fitted they make a 'V' in the join, creating a more defined finish.





1. Strong and durable

Every tile is engineered from heat-compressed layers to combine extreme resilience and superb strength with beautiful design.



2. Easy to look after

Unlike delicate natural surfaces, Amtico LVT takes minimum effort to maintain. Tiles are easy to clean, repair or replace, so you can enjoy beautiful flooring for years to come.



3. Quiet underfoot

The unique structure of Amtico LVT helps to absorb sound to create a calm and peaceful space.



4. Feels soft and warm

Unlike hard stone or wood floors, LVT feels soft and warm underfoot.



5. Superior looks

Choose across hundreds of Wood, Stone and Abstract designs to recreate the latest flooring trends and bring a fabulous finish to any room in your home.



6. Unique design

Amtico LVT offers an unrivalled choice of colours, laying patterns and motifs, so you can create a unique look for your home.




7. Long lasting

Our hand-picked Amtico flooring specialists will fit your new LVT floor for you to give you years of beautiful flooring.



8. Suitable for underfloor heating

Amtico LVT is designed to work with underfloor heating systems, so it won't warp or crack like natural wood.



Always Amtico. For outstanding quality & British design.

Amtico Signature's multiple heat laminated layers give strength and durability, whilst pushing the boundaries of design.

1. Quantum Guard

Provides superior durability and resistance against scuffs and marks.

2 & 3. Multi-layered High Density 1mm Wear Layer

To withstand intense use.

This illustration shows an Amtico Signature plank. Amtico Form has five layers and Amtico Spacia has five layers.


*varies by collection

4 & 5. Aesthetic Layers

Our carefully crafted choice of print films and pigmented layers that produce beautiful Wood, Stone or Abstract designs.

6 & 7. Backing Layers

The final layers provide a foundation for the aesthetic layers to guarantee high performance.



Designed & made in Britain.*



With more unique designs than any of our competitors, innovative production processes and superb quality standards, Amtico is a world-leading producer of luxury vinyl tiles. And they're all crafted here in Britain, in our specialist factory in Coventry.

Our manufacturing process means we can push the boundaries of design, creating a huge variety of colours and patterns.

More than 50 years of experience goes into every Amtico floor. It's why we're happy to give them a minimum 25-year warranty.

Always Uniquely Amtico.







The warranty is for the lifetime of the purchaser. If the house is sold, the warranty is transferable to the next and all subsequent owners, with a limit of 35 years from installation.

*95% of products sold are manufactured in the UK.





Personalise your Amtico...



We're here to take you through the steps of creating your perfect floor. Every space can be different with Amtico and the first step is to find your very own style.

From relaxed and classic to bold and contemporary, you'll find something that catches your eye among the wide selection of Wood, Stone or Abstract designs.

Whether you opt for stylish Signature, timeless Spacia or textured Form, Amtico specialists are on hand every step of the way to guide you through the process, so you can create your floor with confidence.

The following pages share inspirational ideas to get the look you want in simple steps.

- Amtico Spacia
 Laying Patterns Page 72
- Amtico Form
 Laying Patterns Page 106
- i Amtico Signature
 Laying Patterns Page 156



Keep it simple...





...or make a statement -





Stripping made easy.

These grout style thin strips can be placed between planks and tiles to enhance a floor design.

- Stripping replicates the look of a classic tiled floor.
- Choose a wide, contrasting strip for drama, or a slim, tonal strip to subtly highlight pattern.
- Stripping is available in a range of different sizes to give you the perfect finish.
- Any Amtico Signature product can be used to create customised stripping.
- Most of our flooring can be laid without stripping, but it helps define the pattern or give an authentic look.
- We recommend, however, that Amtico Form Stones are laid with grout style stripping for a genuine tiled look.
- Amtico Spacia Stripping Page 74
- Amtico Form Stripping Page 107
- *i* Amtico Signature Stripping Page 166



Mirabelle Creme (chosen as the stripping)

Herringbone Tile (laying pattern)

Amtico Form Silt (chosen as the flooring)



The finished result!

---- Without stripping --

What a difference stripping can make

Without stripping, the Flagstone laying pattern of this floor is difficult to see.





----- With stripping

The all important finishing touch

The grout style stripping reveals the elegant



1. Amtico Signature Basilica Shell

2. Amtico Signature Kura Juniper Stripping





Personalise your Amtico...

Motifs.

Cool centrepiece or sophisticated focal point – a motif is a stamp of individuality for your floor. Are you ready to make your mark?



Try the Room Visualiser.

Get creative!

We know ordering new flooring is a big decision and you want to be sure you've made the right choice. That's where our online Room Visualiser can help.

Select a room, browse through our products and experiment to see which colours and patterns will look best in your space. You can even save your favourites to come back to later. It's like having your own Amtico designer at home.

Try it now at amtico.com





visit amtico.com

- 1. Amtico Signature Umbra Eclipse
- 2. Amtico Signature Basilica Shell stripping

Select & order Samples.

When you've got a good idea of the flooring you love, order some samples so you can see how it looks in your home. It's the best way to discover the difference Amtico can make in any space.

Order up to six samples free of charge. Simply browse the products on our website and add the favourites to your basket, or talk to one of our Amtico flooring specialists in store.

FREE Samples







Hand-picked Retailers.

Located across the UK, visit our specialist retailers for expert guidance and inspired ideas on choosing your Amtico floor.



With more than 1,000 hand-picked independent retailers across the UK and Ireland, you're sure to find an Amtico flooring specialist near you. Come in store to browse our collections and talk to our experts.

From inspiration to installation, they're on hand with design ideas and product options, as well as all the information you need for fitting and maintenance of our luxury floors.

Call 0121 745 0800 or visit amtico.com to find the Amtico retailer closest to you.











Amtico Spacia Collection

Choose this if... you want effortless elegance

Creating a stunning floor is simplicity itself with Amtico Spacia. Select from stunning Wood, Stone and Abstract designs and a variety of laying patterns. With a 25-year warranty.





Amtico Form Collection

Choose this if... you love an authentic natural look

Amtico Form offers beautiful Parquet flooring, contemporary Wood and Stone designs with a distinctive rustic and textured feel.

The whole collection replicates the knots and grains in wood, and the genuine appearance of stone ceramics. Enjoy the warm, comfortable and textured finish of Amtico Form. With a 30-year warranty.





Amtico Signature Collection

Choose this if... you want to create a unique space

Bespoke solutions for your space. Tailor the size, palette and pattern of your floor with Amtico Signature planks & tiles. Alternatively choose from the pre-designed Designers' Choice with 12 patterns and 92 colour combinations, or Amtico Décor. With a Lifetime warranty.



White Ash in Herringbone Plank laying pattern

Amtico

leep it simple



An effortless collection of planks and tiles in a sought-after colour palette with a 0.55mm wear layer.

Elegant, effortless Amtico Spacia.

Keep it simple

Effortless style is the essence of Amtico Spacia, a collection offering a stunning selection of Wood, Stone and Abstract floors.

Simply choose a colour, shape and laying pattern and look forward to years of beautiful flooring.



Water resistant



Spill and splash resistant



Easy to



Suitable for underfloor heating

Total peace of mind



Practical, durable and tough, all Amtico Spacia products come with a 25-year warranty.



A classic collection of Woods, Stones and Abstracts offering a mix of styles that match the way you live.

Spacia Wood



The ultimate timeless floor

Cool or warm, rustic or elegant, discover the wood that works for your space.

Page 28

Spacia Stone



Effortless style

The enduring beauty of stone will bring natural style to your home.

Page 48

Spacia Abstract



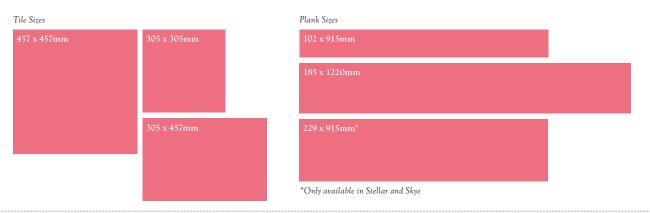
Something extraordinary

Contemporary designs that bring sleek elegance to interiors.

Page 62

------ Spacia Sizes ------

Choose from three tile and three plank sizes to give your floor a unique look.





Amtico Spacia Collection

Wood



Get the look

Created with Amtico Spacia | Wood



How to create this look...



Plank size 185 x 1220mm



VISIT THE ROOM VISUALISER FOR MORE OPTIONS

Authentic appeal

Create a style statement with a traditional laying pattern like Stripwood from Amtico Spacia.

The classic plank design works effortlessly with the warmth of the Drift Pine colour and creates a simple, but truly authentic look.







White Ash in Herringbone Plank laying pattern



Amtico Spacia | Wood



Scorched Timber in Stripwood laying pattern





Hampton Oak in Stripwood laying pattern



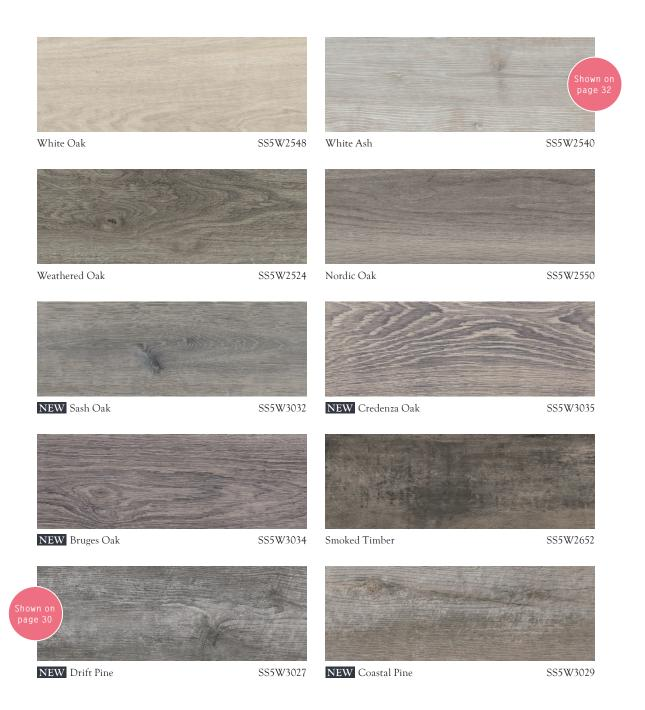


Blackened Spa Wood in Stripwood laying pattern

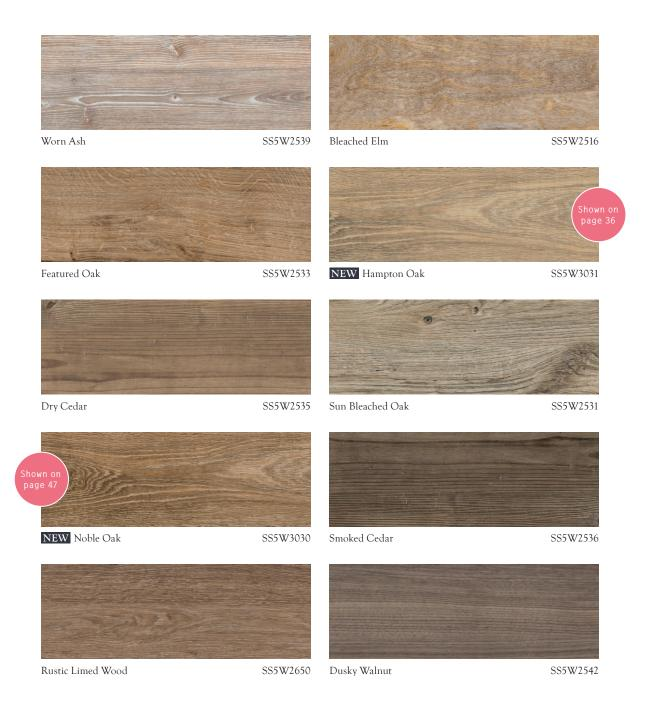




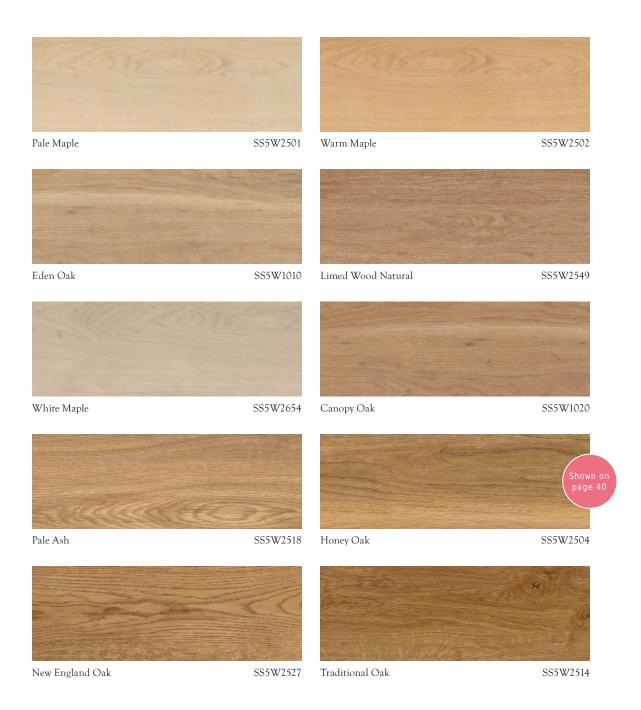
Honey Oak in Herringbone Plank laying pattern




Amtico Spacia | Wood Neutral



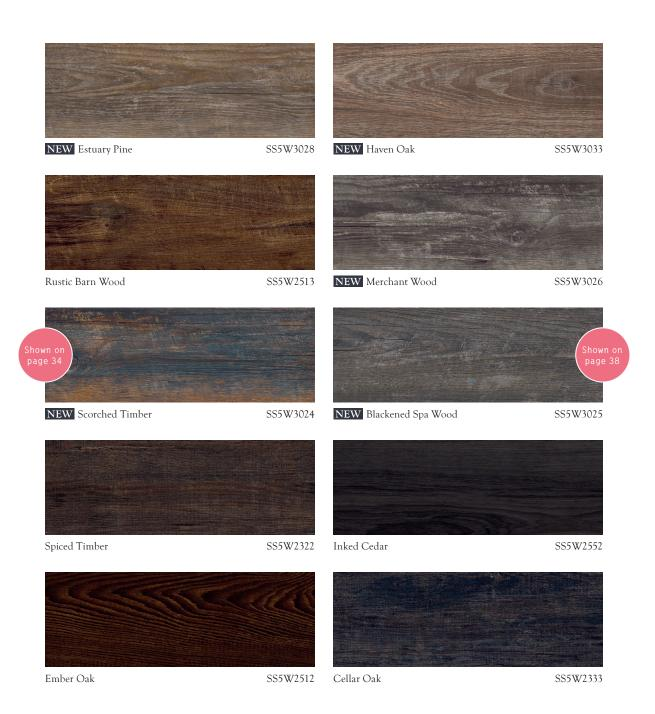
Warm




Amtico Spacia | Wood Rich












Amtico Spacia Collection

Stone



Get the look

Created with Amtico Spacia | Stone



How to create this look...



Herringbone Tile laying pattern



Tile size 305 x 457mm



Ceramic Sable



Simply stunning

Recreate the beauty of a timeless stone floor with a traditional laying pattern and grout style stripping.

Here, a graphic Herringbone design, picked out with contrasting stripping, highlights a dark ceramic style.







Noche Travertine in Uniform Tile laying pattern with Concrete Pale stripping



Amtico Spacia | Stone



Century Concrete in Broken Bond laying pattern with Concrete Pale stripping




Amtico Spacia | Stone




Sift Stone Canvas in Broken Bond laying pattern with Concrete Pale stripping and a Piping border

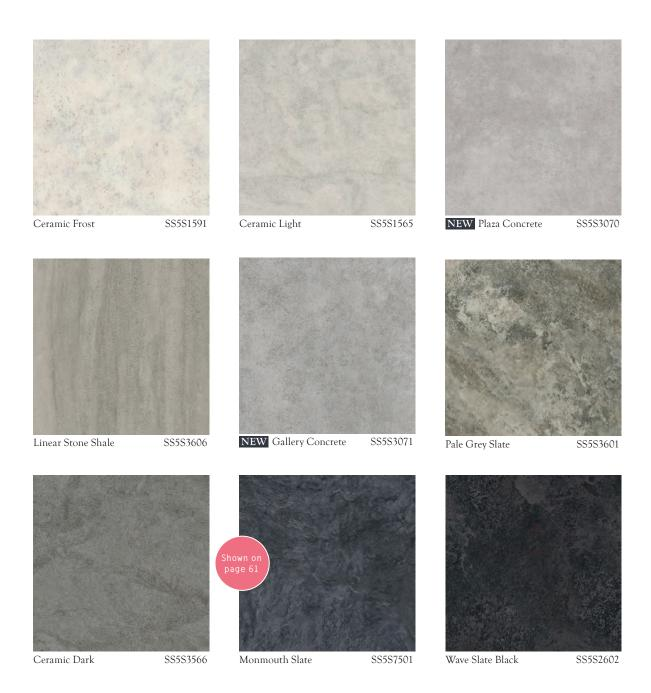
Amtico Spacia | Stone Pale




Amtico Spacia | Stone Neutral



Amtico Spacia | Stone Cool








Amtico Spacia Collection

Abstract



Get the look

Created with Amtico Spacia | Abstract



How to create this look...



Plank size 185 x 1220mm



Ridge Flint

Chic & contemporary

Bring a contemporary twist to your interior with Amtico Spacia Abstract.

This is a truly innovative way to create something extraordinary in your space.




Amtico Spacia | Abstract

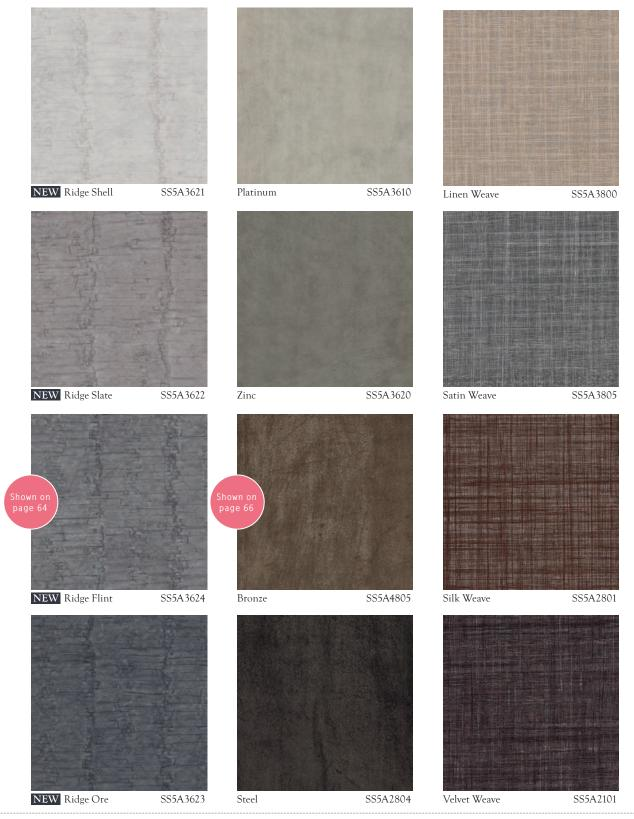


Bronze in Broken Bond laying pattern with Concrete Pale stripping

Amtico Spacia | Abstract Stellar & Skye



Amtico Spacia | Abstract Craft



Visit our Room Visualiser at amtico.com to view your favourites in your chosen space and laying pattern

Amtico Spacia | Abstract Thread






Amtico Spacia | Design Options

Laying Patterns.


With Amtico Spacia, choose from standard product sizes to introduce colour, pattern and enhance and define your individual space. With a choice of product sizes, you can choose the best option to give your floor a unique style.

Tile



Size shown: 305 x 457mm (stripping optional)

LINEAR BLOCK



Size shown: 102 x 915mm (stripping optional)

Amtico Spacia is available in a range of plank and tile sizes. Please refer to page 27 for size options.

UNIFORM TILE




Size shown: 305 x 305mm (stripping optional)

UNIFORM BLOCK



Size shown: 305 x 457mm (stripping optional)



BONDED STONE



Size shown: 305 x 305mm (stripping optional)

Plank

WICKET




Size shown: 185 x 1220mm

DECK BLOCK



Size shown: $185 \times 1220 \text{mm}$ (stripping required)

STRIPWOOD



Size shown: 102 x 915mm



Herringbone

HERRINGBONE TILE



Size shown: 305 x 457mm (stripping optional)


HERRINGBONE PLANK



Size shown: 102 x 915mm (stripping optional)

Stripping.

The grout style stripping will enhance and define your flooring. Available in many different sizes, choose a similar shade for a subtle look, or pick a contrasting colour for a bold finish.





Stria Volcanic (chosen as the stripping)


Broken Bond (standard laying pattern)

Mirus Feather (chosen as the flooring)

The finished result!

American Oak (cross grain)	AR0W7050
Bronze	AROAMP18
Cirrus Air (cross grain)	AROW8100
Concrete Pale	AR0SCN30
Fused Birch (cross grain)	AR0W7500
Gold	AROAMP78
Mirabelle Creme	AROSMB14
Pure Plain Black	AR0APN22

Pure Plain White	AR0APN11
Shimmer Denim	AR0ASE39
	to respect to the same state of
Silver	AR0AMP38
MONTH TO THE SECURITION OF THE A	Zaca Maria
Stria Basalt	AROSMS43
Stria Sediment	AROSMS14
	Y SOUND TO SERVE
Stria Volcanic	AROSMS42
Wenge Wood (cross grain)	AR0W7490
	1 3 15 17 - of
Wild Walnut (cross grain)	AR0W7620



Amtico Spacia | Shapes & Sizes

XX.	7		- 1
- X X /	\sim	_	ы
vv	()	()	C I

Product Name	Product Code	Surface Finish		102+073	185+121	305+30	305+420	457+455.	102+013	185+192	305+45
Black Walnut	SS5W2534	Tick		•	•						
Blackened Spa Wood	SS5W3025	Barnwood		•	•						
Bleached Elm	SS5W2516	Tick									
Bruges Oak	SS5W3034	Barnwood		•	•						
Canopy Oak	SS5W1020	Tick		•	•						
Cellar Oak	SS5W2333	Barnwood			•						
Classic Cherry	SS5W2510	Tick									
Coastal Pine	SS5W3029	Barnwood		•	•						
Credenza Oak	SS5W3035	Barnwood			•						
Drift Pine	SS5W3027	Barnwood									
Dry Cedar	SS5W2535	Barnwood									
Dusky Walnut	SS5W2542	Tick		_	_						
Eden Oak	SS5W1010	Tick		•	•						
Ember Oak	SS5W2512	Natural Grain			_						
					•						
Estuary Pine	SS5W3028	Barnwood		•	•						
Exotic Walnut	SS5W2541	Tick		•	•						
Featured Oak	SS5W2533	Tick/Barnwood		•	•						
Hampton Oak	SS5W3031	Tick		•	•						
Haven Oak	SS5W3033	Tick									
Honey Oak	SS5W2504	Tick/Barnwood		•	•						
Inked Cedar	SS5W2552	Tick									
Limed Wood Natural	SS5W2549	Tick		•	•						
Merchant Wood	SS5W3026	Barnwood									
New England Oak	SS5W2527	Tick/Barnwood		•	•						
Noble Oak	SS5W3030	Tick			•						
Nordic Oak	SS5W2550	Tick/Barnwood									
Pale Ash	SS5W2518	Tick		•	•						
Pale Maple	SS5W2501	Tick									
Royal Oak	SS5W2530	Tick/Barnwood		•	•						
Rustic Barn Wood	SS5W2513	Barnwood		•	•						
Rustic Limed Wood	SS5W2650	Tick		•	•						
Sash Oak	SS5W3032	Tick		•	•						
Scorched Timber	SS5W3024	Barnwood		•	•						
Sherwood Oak	SS5W2532	Tick/Barnwood		•	•						
Smoked Cedar	SS5W2536	Barnwood		•	•						
Smoked Timber	SS5W2652	Barnwood		•	•						
Smoothbark Hickory	SS5W2545	Tick									
Spiced Timber	SS5W2322	Barnwood		•	•						
Sun Bleached Oak	SS5W2531	Barnwood									
Traditional Oak	SS5W2514	Tick/Barnwood									
Warm Cherry	SS5W2506	Tick/ Darnwood									
Warm Cherry Warm Maple	SS5W2500 SS5W2502	Tick									
Warm Walnut		Tick									
	SS5W2543			_	_						
Weathered Oak	SS5W2524	Barnwood		•	•						
White Ash	SS5W2540	Barnwood		•	•						
White Maple	SS5W2654	Tick		•	•						
White Oak	SS5W2548	Tick									
Worn Ash	SS5W2539	Barnwood	1								

Plank & Tile sizes (straight grain)

Plank & Tile sizes (cross grain)

			Plank & Tile sizes Plank & Tile size (straight grain) (cross grain)
Stone Product Name	Product Code	Surface Finish	LEA SEARCH LES TABLES AND THE ASSET AND ASSET AND ASSET AND ASSET
Bottocino Cream	SS5S4599	Ceramic	
Century Concrete	SS5S3069	Ceramic	• • •
Ceramic Coal	SS5S4422	Ceramic	0 0 0
Ceramic Dark	SS5S3566	Ceramic	• • •
Ceramic Ecru	SS5S3592	Ceramic	0 0 0
Ceramic Flint	SS5S2594	Ceramic	• • •
Ceramic Frost	SS5S1591	Ceramic	• • •
Ceramic Light	SS5S1565	Ceramic	• • •
Ceramic Sable	SS5S3593	Ceramic	• • •
Crema Travertine	SS5S1589	Ceramic	• • •
Desert Sandstone	SS5S4607	Ceramic	• •
Dry Stone Alba	SS5S4401	Deep Ceramic	• • •
Gallery Concrete	SS5S3071	Ceramic	0 0 0

Stone (continued)

Product Name	Product Code	Surface Finish				
Jura Stone	SS5S7401	Ceramic	•	•	•	
Limestone Cool	SS5S1561	Ceramic	•	•	•	
Linear Stone Shale	SS5S3606	Ceramic	•	•		•
Metropolis Ice	SS5A2617	Ceramic	•	•	•	
Metropolis Smoke	SS5A2627	Ceramic	•	•	•	
Monmouth Slate	SS5S7501	Riven				
Monument Concrete	SS5S3072	Ceramic	•	•	•	
Noche Travertine	SS5S4590	Ceramic				
Pale Grey Slate	SS5S3601	Riven	•	•		
Plaza Concrete	SS5S3070	Ceramic	•	•	•	
Sift Stone Canvas	SS5S6133	Deep Ceramic	•		•	•
Sift Stone Clay	SS5S6123	Deep Ceramic	•		•	•
Sift Stone Graphite	SS5S6113	Deep Ceramic	•		•	•
Wave Slate Black	SS5S2602	Riven	•	•	•	

			Plank & Tile sizes Plank & Tile sizes (straight grain) (cross grain)
Abstract			GOLFORDING TO SEE TO SE
Product Name	Product Code	Surface Finish	
Bronze	SS5A4805	Ceramic	•
Linen Weave	SS5A3800	Ceramic	•
Mirus Cotton	SS5A6110	Ceramic	
Mirus Ebony	SS5A6160	Ceramic	
Mirus Feather	SS5A6120	Ceramic	
Mirus Hemp	SS5A6130	Ceramic	
Mirus Henna	SS5A6150	Ceramic	
Mirus Indigo	SS5A6140	Ceramic	
Platinum	SS5A3610	Ceramic	
Ridge Flint	SS5A3624	Ceramic	
Ridge Ore	SS5A3623	Ceramic	
Ridge Shell	SS5A3621	Ceramic	•
Ridge Slate	SS5A3622	Ceramic	
Satin Weave	SS5A3805	Ceramic	•
Silk Weave	SS5A2801	Ceramic	•
Skye Filter	SS5A3633	Ceramic	
Skye Shade	SS5A3632	Ceramic	
Skye Tint	SS5A3631	Ceramic	
Softline Charcoal	SS5A2803	Ceramic	
Softline Pebble	SS5A3802	Ceramic	• •
Steel	SS5A2804	Ceramic	
Stellar Ash	SS5A3629	Ceramic	• • •
Stellar Black	SS5A3628	Ceramic	
Stellar Bronze	SS5A3625	Ceramic	
Stellar Grey	SS5A3627	Ceramic	
Stellar Smoke	SS5A3626	Ceramic	
Stellar Taupe	SS5A3630	Ceramic	
Velvet Weave	SS5A2101	Ceramic	•
Zinc	SS5A3620	Ceramic	

			/ Straight grain / C
Stripping Product Name	Product Code	Surface Finish	3x386m0125 236 3x36m0125
American Oak	AR0W7050	Tick	•
Bronze	AR0AMP18	Tick	•
Cirrus Air	AR0W8100	Tick	•
Concrete Pale	AROSCN30	Ceramic	•
Fused Birch	AR0W7500	Tick	•
Gold	AR0AMP78	Tick	•
Mirabelle Creme	AR0SMB14	Ceramic	•
Pure Plain Black	AR0APN22	Ceramic	•
Pure Plain White	AR0APN11	Ceramic	•
Shimmer Denim	AR0ASE39	Ceramic	•
Silver	AR0AMP38	Tick	•
Stria Basalt	AR0SMS43	Ceramic	•
Stria Volcanic	AROSMS42	Ceramic	•
Stria Sediment	AR0SMS14	Ceramic	•
Wenge Wood	AR0W7490	Tick	•
Wild Walnut	AR0W7620	Tick	•



Amtico

feel the difference



An enduring collection, rich with rustic textures and embosses that perfectly suit modern and traditional homes, with a 0.7mm wear layer.

What is

Amtico Form?

Amtico Form is a charming collection of timeless designs that really make a statement in your home.

Not only does the hard-working 0.7mm wear layer give this flooring long-lasting protection but the introduction of realistic grain texture brings an authentic and distressed appearance. Stripping is recommended to complete your Amtico Form Contemporary Ceramic floor.



Water resistant



Spill and splash resistant



Easy to clean



Suitable for underfloor heating

Total peace of mind



A super-tough wear layer gives long-lasting protection, guaranteed.



Choose from a textured collection of Woods and contemporary Stones...

Artisan
Embossed Wood
Charming and authentic
appearance with
hand-crafted grooves.

See page 82 for Artisan Embossed Wood See page 88 for Parquet





Natural Wood Grain Emboss

An embossed texture and raised grain effect adds depth.

See page 94 for Natural Wood Grain Emboss



Contemporary Ceramic

Sleek and stylish. We recommend you add stripping for a refined finish.

See page 100 for Contemporary Ceramic



Form Sizes

Choose from one Stone and three Wood sizes, plus Parquet.

Stone Sizes

305 x 610mm


152 x 915mm*

178 x 1220mm*

235 x 1505mm*

229 x 76mm* (Parquet)

*Not all designs are available in all sizes



Artisan Embossed

Wood

Amtico Form Collection



Get the look

Created with Amtico Form | Artisan Embossed Wood



How to create this look...



Stripwood 45° laying pattern





Drift Oak

VISIT THE ROOM VISUALISER FOR MORE OPTIONS

A timeless classic

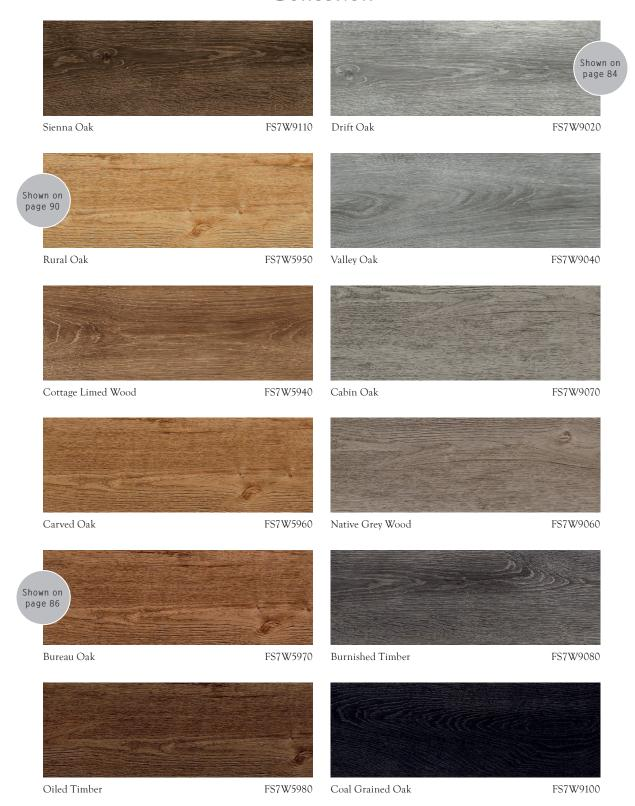
Give a traditional floor added character with a driftwood plank and a modern layout.

A broad border surrounds an angled Stripwood laying pattern for a fresh look.



Amtico Form | Artisan Embossed Wood

Collection





Artisan Embossed Wood

Parquet

Amtico Form Collection






Get the look

Created with Amtico Form | Artisan Embossed Wood | Parquet

How to create this look...







VISIT THE ROOM VISUALISER FOR MORE OPTIONS

Perfect Parquet


Showcase the elegance of Parquet with a floor that flows seamlessly between rooms.

The chic blocks highlight the rich grain and colours of Rural Oak to suit modern and traditional interiors.



Amtico Form | Artisan Embossed Wood | Parquet

Collection





Natural Wood Grain

Emboss

Amtico Form Collection






Get the look

Created with Amtico Form | Natural Wood Grain Emboss

How to create this look...



Plank size 235 x 1505mm



VISIT THE ROOM VISUALISER FOR MORE OPTIONS

Natural selection


Supersize your style with extra large planks laid at a 45-degree angle.


A border made from the same Amtico Form Barrel Oak Dovetail flooring is the finishing touch.



Amtico Form | Natural Wood Grain Emboss

Collection





Contemporary

Ceramic

Amtico Form Collection





Get the look

Created with Amtico Form | Contemporary Ceramic

How to create this look...



Broken Bond 45° laying pattern





Concrete Pale stripping

Cool & sophisticated

A palette of soft grey with a hint of pink brings stone-look flooring up to date.

Finished with on-trend Concrete Pale stripping, it's a modern classic.



Amtico Form | Contemporary Ceramic Collection




We recommend that Amtico Form Contemporary Ceramic designs are laid with stripping

Amtico Form | Design Options

Laying Patterns.

Your choice of laying pattern will really help to make your Amtico Form floor design stand out. We've selected the most complementary laying patterns that work beautifully with the textured and authentic nature of the collection.

BROKEN BOND



Size shown: 305 x 610mm (stripping recommended)

UNIFORM BLOCK



Size shown: $305 \times 610 \text{mm}$ (stripping recommended)


Plank

DECK BLOCK



Size shown: 152 x 915mm (stripping required)

STRIPWOOD



Size shown: 178 x 1220mm

Herringbone


HERRINGBONE TILE



Size shown: 305 x 610mm (stripping recommended)

Amtico Form is available in a range of plank and tile sizes. Please refer to page 81 for size options.

HERRINGBONE PLANK




Size shown: 229 x 915mm

Amtico Form | Design Options

Stripping.

Grout style stripping is the essential touch that sets off the very subtle variations in colour that run through Amtico Form. Choose the perfect size stripping to define the finished laying pattern of your floor.





Mirabelle Creme (chosen as the stripping)

Herringbone Tile (laying pattern)

Silt (chosen as the flooring)

The finished result!

American Oak (cross grain)	AR0W7050
	4 P.24) (P12
Bronze	AROAMP18
Cirrus Air (cross grain)	AR0W8100
Concrete Pale	AR0SCN30
Fused Birch (cross grain)	AR0W7500
The second secon	to the resident when the same
Gold	AR0AMP78
Mirabelle Creme	AROSMB14
Pure Plain Black	AR0APN22

Pure Plain White	AR0APN11
Shimmer Denim	AROASE39
Silver	AR0AMP38
Stria Basalt	AROSMS43
Strike Suburi	
Stria Sediment	AR0SMS14
	4 D 2 C 1 C 1 2
Stria Volcanic	AROSMS42
Wenge Wood (cross grain)	AR0W7490
Wild Walnut (cross grain)	AR0W7620
wild wallide (Closs glalli)	AIXU W 1020

Amtico Form | Shapes & Sizes

			Plank sizes
Wood Product Name	Product Code	Surface Finish	Like Alberton to A
Barrel Oak Ashen	FK7W3309	Natural Wood Grain Emboss	• •
Barrel Oak Charcoal	FK7W3305	Natural Wood Grain Emboss	• •
Barrel Oak Cotton	FK7W3302	Natural Wood Grain Emboss	• •
Barrel Oak Dovetail	FK7W3306	Natural Wood Grain Emboss	• •
Barrel Oak Dune	FK7W3307	Natural Wood Grain Emboss	• •
Barrel Oak Grey	FK7W3300	Natural Wood Grain Emboss	• •
Barrel Oak Rye	FK7W3303	Natural Wood Grain Emboss	• •
Barrel Oak Sand	FK7W3304	Natural Wood Grain Emboss	• •
Barrel Oak Smoke	FK7W3308	Natural Wood Grain Emboss	• •
Barrel Oak Trestle	FK7W3301	Natural Wood Grain Emboss	• •
Bureau Oak	FS7W5970	Artisan Embossed Wood	
Burnished Timber	FS7W9080	Artisan Embossed Wood	•
Cabin Oak	FS7W9070	Artisan Embossed Wood	
Carved Oak	FS7W5960	Artisan Embossed Wood	• •
Coal Grained Oak	FS7W9100	Artisan Embossed Wood	
Cottage Limed Wood	FS7W5940	Artisan Embossed Wood	•
Drift Oak	FS7W9020	Artisan Embossed Wood	
Native Grey Wood	FS7W9060	Artisan Embossed Wood	•
Oiled Timber	FS7W5980	Artisan Embossed Wood	
Rural Oak	FS7W5950	Artisan Embossed Wood	• •
Sienna Oak	FS7W9110	Artisan Embossed Wood	
Valley Oak	FS7W9040	Artisan Embossed Wood	• •
			Tile sizes

			Tile sizes
Stone Product Name	Product Code	Surface Finish	355 FEDORIUZ 2022
			'5
Crema	FS7S4370	Contemporary Ceramic	
Jet	FS7S4320	Contemporary Ceramic	•
Mineral	FS7S4350	Contemporary Ceramic	
Opal	FS7S4380	Contemporary Ceramic	•
Silt	FS7S4360	Contemporary Ceramic	•
Tidal	FS7S4340	Contemporary Ceramic	•

			Straight grain Cross
Stripping			3+345tm ot the + 28th of the thing of the th
Product Name	Product Code	Surface Finish	94,8
American Oak	AR0W7050	Tick	•
Bronze	AR0AMP18	Tick	•
Cirrus Air	AR0W8100	Tick	
Concrete Pale	AROSCN30	Ceramic	•
Fused Birch	AR0W7500	Tick	
Gold	AR0AMP78	Tick	•
Mirabelle Creme	AR0SMB14	Ceramic	
Pure Plain Black	AR0APN22	Ceramic	•
Pure Plain White	AR0APN11	Ceramic	
Shimmer Denim	AR0ASE39	Ceramic	•
Silver	AR0AMP38	Tick	•
Stria Basalt	AROSMS43	Ceramic	•
Stria Sediment	AR0SMS14	Ceramic	•
Stria Volcanic	AROSMS42	Ceramic	•
Wenge Wood	AR0W7490	Tick	
Wild Walnut	AR0W7620	Tick	•

Please note all sizes and availability are correct at the time of press. Please contact your local Amtico flooring specialist for the latest information.





Umbra Dusk and Umbra Veil in Block Weave laying pattern

Amtico Signature

infinite possibilities



Create beautiful floors with your choice of laying pattern and enhance with a decorative border or motif, Signature comes with a 1mm wear layer.

Beautifully patterned Amtico Signature

Create a design that works for your unique space. Every element of a Signature floor is hand-crafted from a Wood, Stone or Abstract design.

Add charm and character to your interior scheme with your choice of laying pattern – a stunning selection of designs that bring style and individuality to your home.



Water resistant



Spill and splash resistant



Easy to



Suitable for underfloor heating

Total peace of mind



Beautiful flooring that lasts a lifetime. Speak to our experts to find out more about the Amtico Signature Lifetime warranty.



— Three possibilities, one Amtico Signature —

1. Planks & Tiles

Take any laying pattern and experiment with different combinations of colour and product to create a floor that's unique to you.

Page 114

2. Designers' Choice

A pre-designed collection of colour combinations, curated by our in-house designers. Choose from 92 colour combinations across 12 laying patterns.

Page 168

3. Décor

Designs from the Amtico archive recreated for a new generation. These intricate designs, inspired by the Victorian era, bring drama and flair to both period and contemporary interiors.

Page 226





Planks & Tiles

A beautiful selection of colours, shapes and sizes – the possibilities are endless

Amtico Signature Understanding the design options.

Choose your laying pattern then experiment with colour, stripping, motifs and borders to create your perfect flooring.

Signature Design Features



Laying Patterns

Just like a natural stone or wood floor, Amtico LVT is cut into planks or tiles, then fitted together to create a pattern. Select your own perfect combination.

Stripping

Define plank or tile shapes, create a grout effect or add contrast with stripping. Available in a choice of widths and colours, it's the detail that makes the difference.

Page 156 Page 166

Signature Sizes

Signature has seven tile sizes and six plank sizes. Combine different sizes to create a unique floor.

Tile Sizes						
305 x 305mm	305 x 457mm	457 x 457mm	305 x 610mm	457 x 610mm	457 x 915mm	457 x 1220mm
Plank Sizes						
76 x 915mm						
114 x 915mm						
114 x 915111111						
152 x 915mm		185 x 1220mm	n			
132 x 71311111						
229 x 915mm		229 x 1220mn	a			



Borders

Decorative edging that

draws the eye. Simple or elaborate, a border defines a space.

Page 162



Motifs

Make an impact - a Signature motif will create a stunning focal point in any room.

Page 164





Amtico Signature Collection

Wood



Get the look

Created with Amtico Signature | Wood



How to create this look...



Parquet laying pattern





Cornish Oak



A classic reinvented

Add a subtle, yet interesting focal point with this circular Myron motif, which brings timeless elegance to a classic Parquet design.








Harbour Pine in Stripwood laying pattern with Gothic Arch border and corner






Basilica Salt, Cirrus Air and Shore Oak in Broken Bond and Stripwood laying patterns with Ellipse and Ellipse Grand border


Cool




Neutral



Amtico Signature | Wood Golden




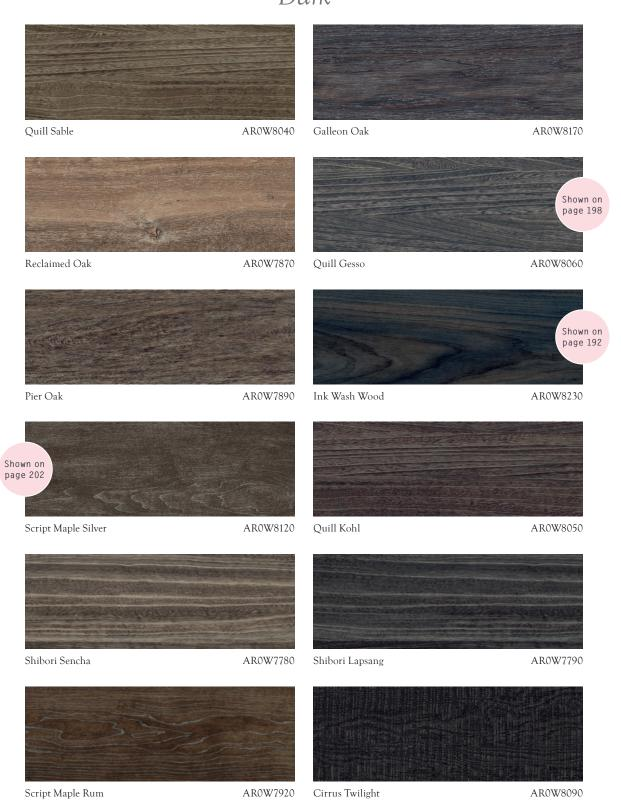
$\frac{\text{Amtico Signature} \mid \text{Wood}}{Warm}$






Rich







Amtico Signature Collection

Stone




Get the look

Created with Amtico Signature | Stone



How to create this look...



Plank size 152 x 915mm



Kura Anise stripping

Between the lines

Use a contrast stripping to bring out the drama of this Linear Block design.



Amtico Signature | Stone



 $Kura\ Opium\ in\ Broken\ Bond\ laying\ pattern\ with\ Kura\ Anise\ stripping\ and\ Gothic\ Arch\ border$





- 1. Alchemy Atmosphere
- 2. Honed Limestone Natural


Amtico Signature | Stone Pale



$\frac{\text{Amtico Signature} \mid \text{Stone}}{Warm}$



Amtico Signature | Stone Neutral




AROSSL21

AROSKU49

Shown on page 136


Amtico Signature | Stone Dark





Graphite Slate AROSSL23

Amtico Signature | Stone Cool





Abstract




Get the look


Created with Amtico Signature | Abstract

VISIT THE ROOM VISUALISER FOR MORE OPTIONS Composite Calcium in Bonded Stone laying pattern with Ellipse Grand border

How to create this look...



Random Stone laying pattern



Tile sizes
A: 152 x 457mm
B: 229 x 457mm
C: 305 x 457mm






Be unique!

In a large room or open-plan living area, use a border to divide the space, or as a graphic outline for architectural features and furniture.

Amtico Signature | Abstract Alchemist



Amtico Signature | Abstract Visionist



Amtico Signature | Abstract Meridian




Amtico Signature | Abstract Spectrum



Amtico Signature | Abstract

Umbra & Chroma





Laying Patterns.

Our Signature laying patterns are a template for your imagination.

Simple and easy to follow. Select any tile or plank in any colour from the Amtico Signature collection and choose a laying pattern. Parquet, Basket Weave, Checker Board and Deck Block are just a few of the classic designs available.

Expert team on hand to help. Remember that when you visit one of our hand-picked retailers, you'll be given expert advice to help you find the most inspirational choice of products and patterns for your space.


Tile

BROKEN BOND



Size shown: $305 \times 610 \text{mm}$ (stripping optional)

LINEAR BLOCK



Size shown: $76 \times 915 \text{mm}$ (stripping optional)



Amtico Signature is available in a range of plank and tile sizes. Please refer to page 117 for size options.

UNIFORM TILE



.....

Size shown: 457 x 457mm (stripping optional)


UNIFORM BLOCK



Size shown: 305 x 610mm (stripping optional)




BONDED STONE



Size shown: $457 \times 457 mm$ (stripping optional)

Plank

WICKET



.....


Size shown: 229 x 915mm

DECK BLOCK




Size shown: 114 x 915mm (stripping required)

STRIPWOOD



Size shown: 185 x 1220mm




Herringbone

HERRINGBONE TILE




Size shown: 305 x 610mm (stripping optional)

HERRINGBONE PLANK



Size shown: 229 x 915mm (stripping optional)



We've taken Amtico Signature products and combined them in unique ways to create inspirational flooring options.

Make them your own by choosing the product size and even the direction of grain that will work best in your space.

There are no boundaries with colour either. The examples shown are available in any colour combination to make your space truly different.



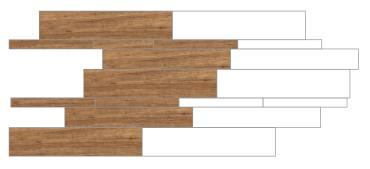
Amtico Signature is available in a range of plank and tile sizes. Please refer to page 117 for size options.

CROSS BAND



Size shown: 76 x 915mm (Cross Grain), 152 x 915mm

RANDOM PLANK




Size shown: $76 \times 915 \text{mm}$, $152 \times 915 \text{mm}$, $229 \times 915 \text{mm}$

CHECKER BOARD



Size shown: $305 \times 305 \text{mm}$

BOARDWALK

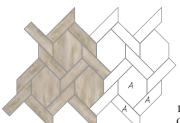


Size shown: 76 x 915mm, 185 x 1220mm

Castel Weave

305 x 457mm

108 x 431mm



1 Product Code: EP263



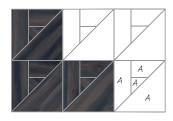
Endless Possibilities

Endless Possibilities allows you to craft a floor from an Amtico palette that perfectly suits your interior surroundings. Select any laying pattern and colour from the Amtico Signature collection to create your personal, signature style.

For more information, visit an Amtico specialist retailer who will offer expert guidance as you design your floor.design your floor.

Cubist

305 x 305mm




1 Product Code: EP281

Staggered Block

457 x 457mm

229 x 457mm

152 x 457mm



1 Product with stripping Code: EP143



2 Products without stripping Code: EP148

French Weave

610 x 610mm



1 Product Code: EP272



Flooring Colour Options

Create an Amtico floor that's unique to you with Amtico Signature.
Use the illustrated letters on the diagrams and select different colour options for each letter.

Random Stone

152 x 457mm 229 x 457mm 305 x 457mm



1 Product with stripping Code: EP179

Block Weave

229 x 457mm 457 x 457mm

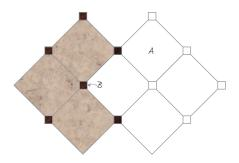


with stripping Code: EP150 1 Product without stripping Code: EP149

1 Product

Key Stone

Small: 51 x 51mm 305 x 305mm **Large:** 51 x 51mm 457 x 457mm



2 Products Large Code: EP220 2 Products Small Code: EP216

Flagstone

 Small: 102 x 102mm
 203 x 203mm

 203 x 305mm
 102 x 203mm

 102 x 305mm
 305 x 305mm

 Large: 152 x 152mm
 305 x 305mm

 305 x 457mm
 152 x 305mm


 152 x 457mm
 457 x 457mm



1 Product Large with stripping Code: EP137 1 Product Small with stripping Code: EP204

Parquet

Small: 76 x 229mm Large: 114 x 457mm

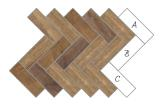


1 Product Small Code: EP113

1 Product Large without stripping Code: EP107 1 Product Large with stripping Code: EP225



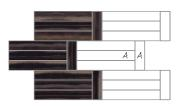
2 Products Small Code: EP110



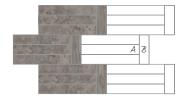
3 Products Small Code: EP112

Plank Weave

152 x 915mm 152 x 457mm




1 Product Code: EP131




2 Products Code: EP135

Arrow

114 x 457mm



1 Product Code: EP159

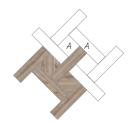


2 Products Code: EP160

Basket Weave

114 x 114mm

76 x 305mm



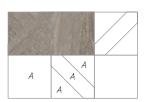
1 Product Code: EP101




2 Products Code: EP104

Woven

229 x 229mm



1 Product Code: EP119



2 Products Code: EP124

Pleat

114 x 457mm



1 Product Code: EP126



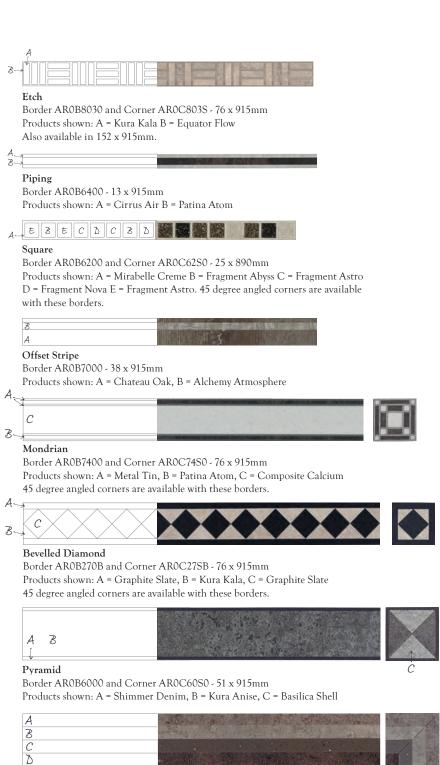
2 Products Code: EP127

Borders.

A border will add detail and interest to your floor. Draw a line to define your space or highlight special features.



Be unique! Contemporary or classic, a border is another way to define your Signature style.



C = Mica Mix Earth, D = Stria Lava

Border AR0B6500 and Corner AR0C65S0 - 51 x 915mm Products shown: A = Stria Basalt, B = Kura Fennel

Broad Stripe



Metro

Border AR0B6600 - 57 x 915mm

Products shown: A = Basilica Shale, B = Salted Oak, C = Cornish Oak



Gothic Arch

Border AR0B670B and Corner AR0C67SB - 102 x 915mm Products shown: A = Salted Oak, B = Cornish Oak, C = Salted Oak 45 degree angled corners are available with these borders.



Border AR0B680B and Corner AR0C68SB - 89 x 915mm Products shown: A = Cornish Oak, B = Manor Oak





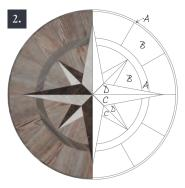
Ellipse Grand

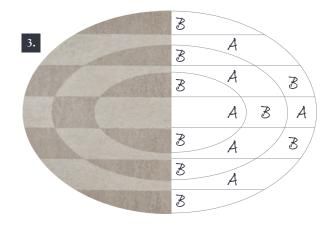
Border AR0B7200 and Corner AR0C72S0 - 229 x 915mm Products shown: A = Kura Fennel, B = Kura Kala, C = Basilica Shell, D = Mica Mix Eggshell 45 degree angled corners are available with these borders.

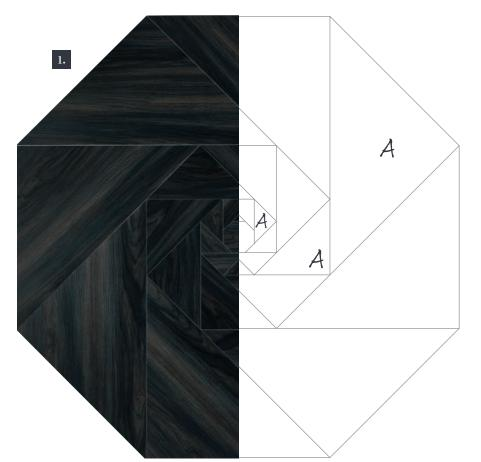
Motifs.

A motif is a stamp of individuality and a stunning addition to your home. Create a statement in your hallway or a focal point in your living room.

FIND YOUR **NEAREST** RETAILER AT AMTICO.COM







1. Pavilion AR0MC9501 1562mm diameter Product shown: A = Ink Wash Wood

2. Small Star AROMC300 610mm diameter Products shown:

A = Equator Wave

B = Parisian Pine

C = Script Maple Silver

D = White Wash Wood

3. Cassini Oval AR0MC190 709 x 1034mm Products shown:

A = Basilica Salt B = Basilica Shell

4. Lotus

AR0MC400 915mm diameter Products shown: A = White Wash Wood

B = Nomad Oak

C = Chateau Oak

D = Kura Fennel

E = Shore Oak

5. Myron

AR0MC160 915mm diameter Product shown: A and B = Cornish Oak

6. Constellation

AR0MC210 890mm diameter Products shown: A = Cornish Oak

B = Manor Oak

C = Reclaimed Oak

7. Manhattan

AR0MC220 890mm diameter Products shown:

A = Patina Vapour

B = Shibori Jasmine

C = Cirrus Dawn

D = Cirrus Mist

8. Origami

AROMC200 890mm diameter Products shown:

A = York Oak

B = Cornish Oak

C and D = Brushed Oak

9. Apollo

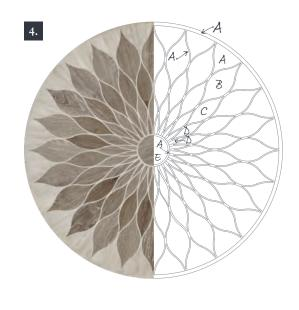
AROMC230 890mm diameter

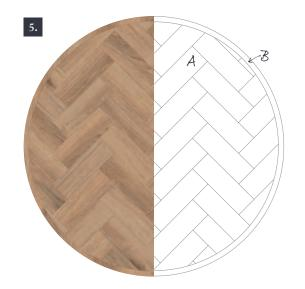
Products shown:

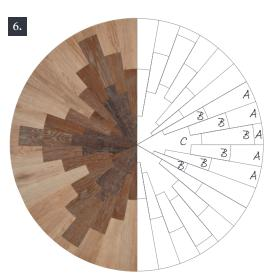
A = Wharf Oak


B = White Wash Wood

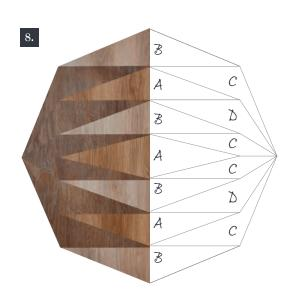
C = Stria Rock

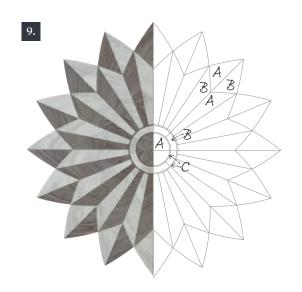






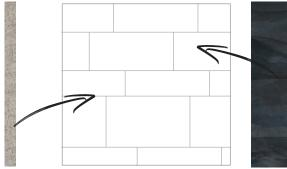






Stripping.

Planks and tiles can be set next to each other or divided by a thin line of stripping. The stripping helps to define your grout style and can be as subtle or bold as you like, so different size options are available to order – it's all about the width and colour of the line.





Ramdom Stone (standard laying pattern)




Umbra Eclipse (chosen as the flooring)



The finished result!

American Oak (cross grain)	AR0W7050
Bronze	AROAMP18
Cirrus Air (cross grain)	AR0W8100
Concrete Pale	AROSCN30
Fused Birch (cross grain)	AR0W7500
Gold	AROAMP78
Mirabelle Creme	AROSMB14
Pure Plain Black	AR0APN22

Pure Plain White	AR0APN11
Shimmer Denim	AR0ASE39
	10011/000
Silver	AR0AMP38
Stria Basalt	AROSMS43
Stria dasait	AKUSM343
Stria Sediment	AROSMS14
Stria Volcanic	AROSMS42
THE RESIDENCE OF THE RE	
Wenge Wood (cross grain)	AR0W7490
	AVIIIMINA
Wild Walnut (cross grain)	AR0W7620






Designers' Choice

Sophisticated, pre-designed and ready to use

Designers' Choice:

12 stunning patterns and 92 beautiful colour combinations.



What is Designers' Choice?

Designers' Choice takes the guesswork out of creating a stunning floor. Our experts have done all the hard work for you, experimenting with textures, tones and patterns to compile a pre-designed collection of floors. All you need to do is choose the one that's right for you.

Ordering made simple


Once you've found your perfect combination, simply note the unique Designers' Choice code and order through one of our hand-picked retailers.

Total peace of mind

Amtico Signature flooring is covered, even if you move home. The warranty transfers to the new owner, for 35 years from installation.



------ Meet the Designers





Parquet

"Colour combinations are the hallmark of Designers' Choice, and Pleat is the perfect example. For this collection, the design team has pre-selected the perfect balance of shade and tone."

"Parquet, with its traditional laying pattern, is such an authentic design. It suits the natural grain and graduated colours of oak. Or you could accentuate the look with a mix of different woods for a really bold finish."

"Woven styles, like Basket Weave, have made a real comeback. I love the intricacy of the design, which brings an extra dimension to the geometric pattern. We use advanced cutting techniques to keep the finish super-precise."



Amtico Signature | Designers' Choice | Castel Weave



Amtico Signature | Designers' Choice | Castel Weave

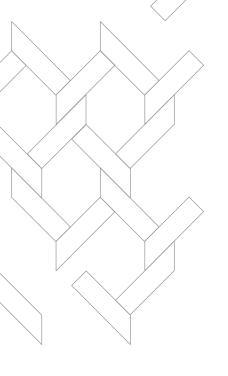


Sizes used to create this pattern...

108 x 431mm

108 x 431mm







DC266 Created with White Wash Wood



DC271 Created with Nomad Oak



DC269 Created with Harbour Pine



DC265 Created with Lime Washed Wood



DC268 Created with French Oak



DC267 Created with Manor Oak



DC270 Created with York Oak




DC264 Created with Wharf Oak



DC263 Created with Pier Oak




Amtico Signature | Designers' Choice | French Weave




Visit amtico.com to find a retailer or call 0121 745 0800

Amtico Signature | Designers' Choice | French Weave



Module size used to create this pattern...

610 x 610mm





DC278 Created with White Wash Wood



DC272 Created with Chateau Oak



DC280 Created with Harbour Pine



DC273 Created with Cornish Oak



DC275 Created with Worn Oak



DC274 Created with Aged Oak



DC277 Created with Brushed Oak



DC276 Created with Fumed Oak



DC279 Created with Galleon Oak



Amtico Signature | Designers' Choice | Muralist



Amtico Signature | Designers' Choice | Muralist



Tile sizes used to create this pattern...


229 x 229mm



DC292 Created with Mirabelle Creme, Basilica Shale, Riverstone Tundra

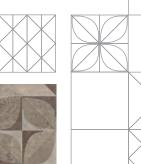


DC291 Created with Basilica Salt, Basilica Shell, Kura Caraway



SUGGESTIONS







DC290 Created with Kura Kala, Kura Fennel, Stria Basalt



DC293 Created with Basilica Salt, Kura Caraway, Graphite Slate



Amtico Signature | Designers' Choice | Cubist



DC286 Created with White Wash Wood



DC284 Created with Nomad Oak



DC285 Created with Manor Oak



DC282 Created with Farmhouse Oak



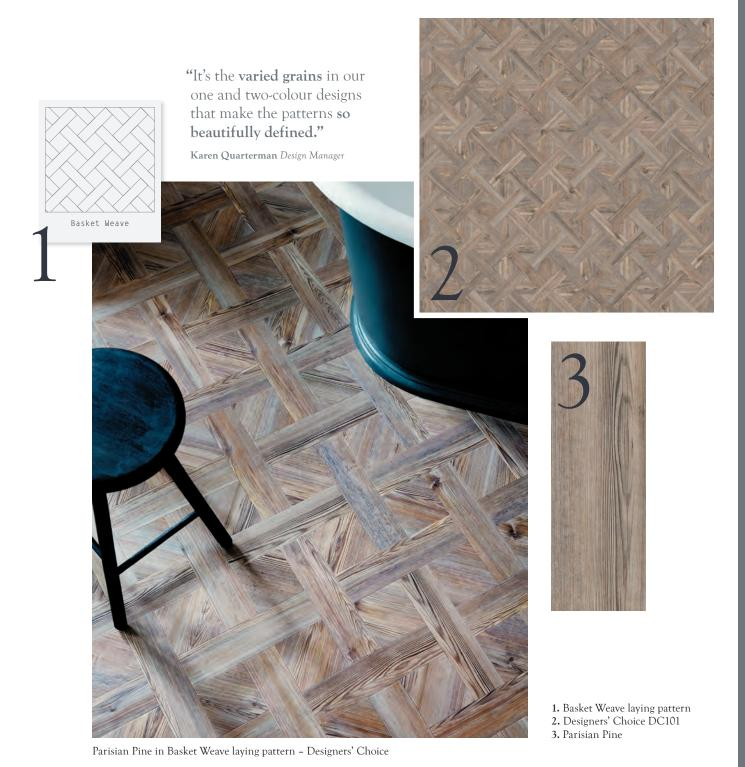
DC281 Created with Dark Walnut



DC283 Created with Ink Wash Wood



Amtico Signature | Designers' Choice | Basket Weave



Amtico Signature | Designers' Choice | Basket Weave



Sizes used to create this pattern...

76 x 305mm


115 x 115mm




DC102 Created with Lime Washed Wood



DC101 Created with Parisian Pine





DC193 Created with Chateau Oak



DC190 Created with Manor Oak

Amtico Signature | Designers' Choice | Basket Weave



Sizes used to create this pattern...

76 x 305mm

115 x 115mm




DC191 Created with Worn Oak



DC188 Created with York Oak



DC192 Created with Dry Teak





DC187 Created with Harbour Pine




DC189 Created with American Oak



DC194 Created with Priory Oak



Amtico Signature | Designers' Choice | Parquet



Amtico Signature | Designers' Choice | Parquet



Plank sizes used to create this pattern...

Small 76 x 229mm

Large: 115 x 457mm




DC225 Created with Basilica Shale, Kura Fennel (Stripping) - Large Parquet



DC110 Created with White Wash Wood, Limed Grey Wood - Small Parquet



 $DC226 \ Created \ with \ Cornish \ Oak, \ York \ Oak \ \textit{-} \ \textit{Small Parquet}$





DC108 Created with Nomad Oak - Large Parquet



DC228 Created with Kura Caraway, Cadence Aeria (Stripping) - Large Parquet



DC107 Created with Ink Wash Wood - Large Parquet

Amtico Signature | Designers' Choice | Parquet



Plank sizes used to create this pattern...

Small 76 x 229mm

Large: 115 x 457mm




DC113 Created with American Oak - Small Parquet



DC227 Created with Dry Teak - Small Parquet



DC112 Created with Worn Oak, Brushed Oak, Fumed Oak - Small Parquet






DC115 Created with Farmhouse Oak - Small Parquet



DC117 Created with Priory Oak - Small Parquet



DC118 Created with Dark Walnut - Large Parquet



Amtico Signature | Designers' Choice | Woven



Amtico Signature | Designers' Choice | Woven



Module size used to create this pattern...


229 x 229mm



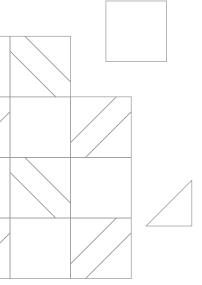
DC238 Created with Kura Fennel, Kura Kala



DC239 Created with Kura Juniper, Kura Cassia



DC124 Created with Glint Void, Glint Orb





DC240 Created with Priory Oak



DC121 Created with Dark Walnut



DC119 Created with Quill Gesso



Amtico Signature | Designers' Choice | Pleat



Amtico Signature | Designers' Choice | Pleat



Plank sizes used to create this pattern...


114 x 457mm



DC209 Created with White Wash Wood



DC212 Created with Shibori Jasmine






DC129 Created with Wharf Oak, Stria Lava, Cirrus Dawn, Kura Anise, Stria Basalt



DC127 Created with Equator Flow, Kura Kala, Basilica Salt

Amtico Signature | Designers' Choice | Pleat



Plank sizes used to create this pattern...


114 x 457mm



DC211 Created with Brushed Oak



DC125 Created with American Oak






DC213 Created with Grande Pecan



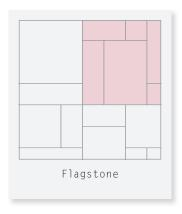
DC215 Created with Script Maple Silver



Amtico Signature | Designers' Choice | Flagstone




Amtico Signature | Designers' Choice | Flagstone



Full unit size used to create this pattern...

Small: 610 x 610mm





DC204 Created with Stria Sediment, Mica Mix Eggshell (stripping) - Small Flagstone



DC198 Created with Riverstone Tundra, Honed Limestone Natural (stripping) - Large Flagstone

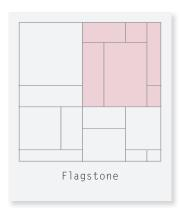


DC137 Created with Mirabelle Bleu, Stria Basalt (stripping) - Large Flagstone



DC199 Created with Lulworth Stone, Stria Basalt (stripping) - Large Flagstone


Amtico Signature | Designers' Choice | Flagstone



Full unit size used to create this pattern...



Large: 915 x 915mm





DC200 Created with Basilica Shell, Kura Juniper (stripping) - Large Flagstone



DC201 Created with Welsh Slate, Basilica Salt (stripping) - Large Flagstone



DC203 Created with Kura Anise, Kura Kala (stripping) - Large Flagstone



DC205 Created with Stria Volcanic, Kura Kala (stripping) - Small Flagstone



DC207 Created with Cadence Montis, Kura Kala (stripping) - Small Flagstone




DC202 Created with Fragment Abyss, Fragment Nova (stripping) - Large Flagstone



Amtico Signature | Designers' Choice | Random Stone



Amtico Signature | Designers' Choice | Random Stone



Visit amtico.com to find a retailer or call 0121 745 0800



DC179 Created with Umbra Eclipse, Basilica Shell (stripping)



DC234 Created with Stria Volcanic, Metal Shot (stripping)



DC235 Created with Graphite Slate, Basilica Shell (stripping)



Amtico Signature | Designers' Choice | Arrow




Amtico Signature | Designers' Choice | Arrow



Plank sizes used to create this pattern...

114 x 457mm









DC160 Created with Basilica Salt, Basilica Shell



DC164 Created with Kura Kala, Kura Cassia, Kura Caraway, Kura Anise



DC163 Created with Reclaimed Oak, Pier Oak, Harbour Pine



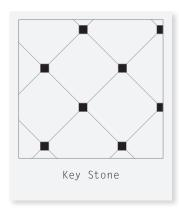
DC162 Created with Back to Black Vamp, Infinity Pulse



Amtico Signature | Designers' Choice | Key Stone



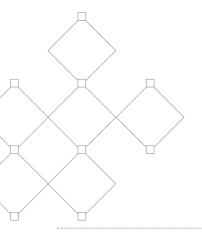
Amtico Signature | Designers' Choice | Key Stone




Tile sizes used to create this pattern...







51 x 51mm





DC219 Created with Stria Ash, Cirrus Twilight - Small Key Stone



DC220 Created with Umbra Eclipse, Umbra Veil - Large Key Stone





DC217 Created with Mirabelle Creme, Fossil Limestone - Small Key Stone



DC218 Created with Jura Grey, Dark Walnut - Small Key Stone



DC221 Created with Stria Sand, Mirabelle Creme - Large Key Stone



AmticoDécor

Elegant and timeless Victorian style

Introducing Amtico Décor.

Amtico Décor is a stylish flooring collection that will take you effortlessly back to the Victorian era.

Based on designs from the Amtico archives, Décor works equally well in period and contemporary settings, to cover an entire floor or to create a focal point.

Ordering made easy

Visit amtico.com or call 0121 745 0800 to find your nearest, hand-picked retailer.

Simply tell your Amtico retailer the tile, pattern, corner and border design you would like to order using the Décor codes.

Total peace of mind



Beautiful flooring that lasts a lifetime. Speak to our experts to find out more about the Amtico Signature Lifetime warranty.

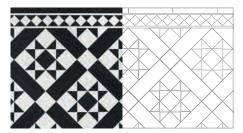


Geo Ecru - DC261

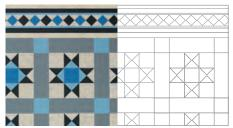


Two distinctive laying patterns

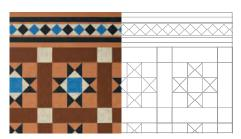
Corona Pattern – A kaleidoscope pattern in complementary colours. Use alone, or add a unique decorative border for harmonious style.



Corona Mono - DC257 Border - DC257B Corner - DC257C



Corona Azure - DC258 Border - DC258B Corner - DC258C

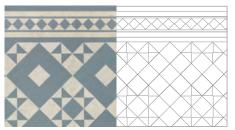


Corona Sepia - DC259 Border - DC259B Corner - DC259C


Geo Pattern – A simple geometric square that updates the Victorian look. Let the pattern flood the floor or use as a border to frame statement interior pieces.



Geo Oyster - DC260 Border - DC260B



Geo Ecru - DC261 Border - DC261B Corner - DC261C



Geo Graphite - DC262 Border - DC262B Corner - DC262C







Geo Ecru - DC261

FIND YOUR NEAREST RETAILER AT AMTICO.COM

Geo Ecru

Soft grey and warm cream combine to create a soft, inviting update to this traditional tile design.



Created with Mirabelle Creme, Grey





Geo Graphite - DC262



Border - DC262B

Geo Graphite

A palette of charcoal and pale grey puts an elegant spin on monochrome in this smart flooring.









Corona Sepia - DC259


FIND YOUR NEAREST RETAILER AT AMTICO.COM

Corona Sepia

Four earthy tones interrupted by a burst of blue. This versatile flooring works equally well as a complete floor or a standout feature, and perfectly suits a traditional scheme.



Created with Tan, Graphite Slate, Mirabelle Creme, Blue, Brown



Corona Mono - DC257



Border - DC257B

Corona Mono

Make a statement with bold and beautiful black and white. This classic pairing creates a stylish welcome in a hallway.

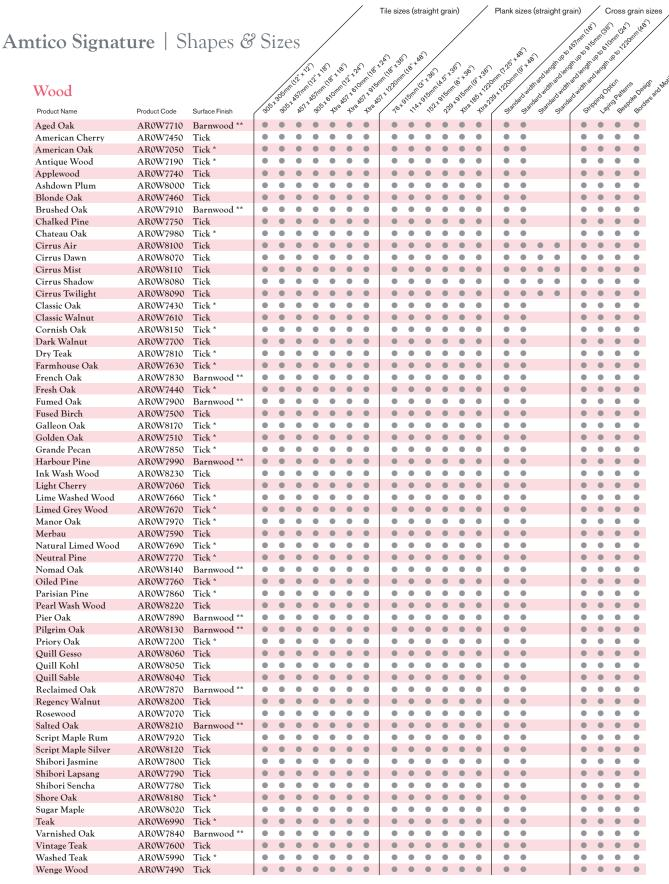




Corona Azure

Think stone, sea and sky – a muted palette that brings harmony to a living space. This accessible design will work alone or alongside a complementary product.





^{*} Also available in a Barnwood finish

^{**} Also available in a Tick finish

									/	Tile size	ae (et	traigh	t arair	رد	/	Plank	cizac	(etra	ight gr	ain)	/ c	roce	grain s	eizoe /
								/		1116 312	50 (01	iraigii	t gran	" /		I ICIIN	31203	(Stra	igini gi	ain) A structed of the struct	. O	7 - E	yrain s	1203
							/						/						/	Trim de	ornin Ge	Other Or	Omme.	
						/				124) 236 TO	٠, ١	š) /				Start 9.25 +	AS S	\ /	JIP TO	16 to 31.	upto 61.	upio 1/1/		
					/3	J 76	£ 18	8 20	(18°	Jr. 120	(18) +n		1 436	ું	ر هي	10.75°	@ + AC	/ Ne	ndth len	th Nength	length			
Wood			305+	305 mm	75	(10) L	4610mm	10 + 20 1 1 1 1 1 1 1 1 1 1 1 1 1 1 1 1 1 1	tra Af	76+ 1220mg		3,40	1015mm	6 + 1	412 2 42 2 4 2 2 4 2 2 4 2 2 2 2 2 2 2 2	144, 250ut	idi	nanci di	ith and width	ant width an		don of	,15 agsiç	S and Molifs
wood			164	3051,	VEJU.	ASJU.	+610n.	K57+0,1	157 × 2 15	34,	15m.	olpu.	9150.	0160	85 [†] 19	9 ⁺ /	dardwind	Sard w	dardwands	My Co	ping ir	NO Street	oke Cale	Sant
Product Name		urface Finish	305	30,0	KS,	300	+24.0	+240	4,40	167	110	18,1	2223	437.0	4300	Star	e,	Sta.	Sta.	Strik	1991	, Ase,	Borc	
Wharf Oak White Oak		Tick * Tick *		•	•	•	•	•	•		•	•	•	•	•		•				•	•		
White Wash Wood		ick *	•	•	•	•	•	•	•	•	•	•	•	•	•	•	•			•	•	•	•	
Wild Walnut		ick	•	•	•	•	•	•	•	•	•	•	•	•	•	•	•			•	•	•	•	
Worn Oak		Tick *	•	•	•	•	•	•	•	•		•	•	•		•	•			•		•		
York Oak	AROW8160 T	Tick *	•	•	•	•	•	•	•	•	•	•	•	•	•	•				•		•		
* Also available in a Barn	wood finish																							
								,	/	Tile siz	es (st	traigh	ıt graiı	n)	/	Plank	sizes	(stra	ight gr	ain)	/ c	Cross	grain s	sizes
								/						/							۱ هٔ	0 8	گهر د	\ /
							/						/						/	Thinds	anin Ge	Othin Or	Omme	
										.E (3)	٠.	Š)					A81)	n .	/ ₀ t0	70, 00,	,01061	.010 N		
					/5		(g) (ره ره		12k 136	(18) +	× /	اق. ۱	, (g	J &	(1.25)	(a) + 1/2°		ngth up	th ur length	" length	.ur /		
Q.				305mm	(2)+	(12) +	18" + 10 mm	450 to 1	AST THE A	+24" 220mm	-/	ST STORE	tolomin tological	(6) +3°	440 1 1 1 1 1 1 1 1 1 1 1 1 1 1 1 1 1 1	3. 3. 3. 3. 3. 3. 3. 3. 3. 3. 3. 3. 3. 3		in and i	ith and is	ain) Abstraction of the state	5/	dion .	ns air	ar and Molife
Stone				305111	AS7mi	45700	*610km	, V2J+6.	, 1 ₂ 1	51 ⁺ 1/	915mm	1915m	1915mi	915111	185 ⁺ 16	19 ⁺ //	dard will	ard will	dard with	ard will	oing Of	VO Latte	ove Des	ars and
Product Name	Product Code	Surface Finish	\go	, ² 00	, 72,J	, 30°	, 4x10	+410	+xra	164	110	, 'Q	, ² 28	+40	440	Star.	Stan	Stat	stant	Strit	14 /34	Age de	y Boto	
Alchemy Atmosphere	AR0AAL30	Ceramic ***	•	•	•	•	•	•		•	•	•	•	•						•	•	•		
Alchemy Haze	AROAAL14	Ceramic ***		•	•	•	•	•	•	•	•	•	•	•	•					•	•			
Alchemy Storm Basilica Salt	AROAAL20 AROSBS12	Ceramic	•	•	•	•	•	•	•	•	•	•	•	•	•	•	•			•	•	•	•	
Basilica Shale	AROSBS31	Ceramic	•	•	•	•	•	•	•	•	•	•	•	•	•	•	•			•	•	•		
Basilica Shell	AR0SBS41	Ceramic	•	•	•	•	•	•	•	•	•	•	•	•	•	•	•			•	•	•	•	
Buckland Stone	AROSST42	Ceramic ***	•	•	•	•	•	•	•	•	•	•	•	•	•					•	•	•	•	
Cadence Aeria	AROSPB31	Ceramic ***		•	•	•	•	•	•	•	•	•	•	•	•	•	•			•	•	•	•	
Cadence Dune Cadence Montis	AROSPB44 AROSPB22	Ceramic *** Ceramic ***	•	•	•	•	•	•	•	•	•	•	•	•	•	•	•			•	•	•	•	
Crema Marfil	AROSMF47	Ceramic	•	•	•	•	•	•	•	•	•	•	•	•	•					•	•	•		
Cumbrian Slate	AROSSL32	Ceramic ***	•	•	•			•		•	•	•	•			•	•	•	•	•	•	•	•	
Doric Marble	AROSTV14	Ceramic	•							•	•	•				•	•			•		•		
Exposed Concrete	AROSEC30	Ceramic	•	•	•	•	•	•	•	•	•	•	•	•	•					•	•	•	•	
Fossil Limestone Graphite Slate	AROSFL33 AROSSL23	Ceramic ***		•	•						•	•				•	•	•	•					
Honed Limestone Natural		Ceramic	•	•	•					•	•	•	•			•	•			•	•	•	•	
Jura Grey	AROSJA34	Ceramic	•	•	•	•	•	•	•	•	•	•	•	•	•					•	•	•	•	
Jura Yellow	AROSJA75	Ceramic	•	•	•	•	•	•	•	•	•	•	•	•	•					•	•	•	•	
Kura Anise	AROSKU39	Ceramic		•	•	•	•	•	•	•	•	•	•	•	•	•	•			•	•	•	•	
Kura Caraway Kura Cassia	AROSKU38 AROSKU41	Ceramic Ceramic	•	•	•	•	•	•	•		•	•	•	•		•	•			•	•	•	•	
Kura Fennel	AROSKU34	Ceramic	•	•	•	•	•	•	•	•	•	•	•	•	•	•	•			•	•	•	•	
Kura Juniper	AROSKU42	Ceramic	•	•	•	•	•	•	•	•	•	•	•	•	•	•	•			•	•	•	•	
Kura Kala	AR0SKU31	Ceramic	•							•	•	•				•	•			•		•		
Kura Opium	AROSKU49	Ceramic	•	•	•	•	•	•	•	•	•	•	•	•	•	•	•			•	•	•	•	
Lulworth Stone	AROSLK14 AROSST41	Ceramic ***						•	•					•	•					•				
Mirabelle Bleu	AROSMB34	Ceramic	•	•	•	•	•	•	•	•	•	•	•	•	•					•	•	•	•	
Mirabelle Creme	AROSMB14	Ceramic	•	•	•	•	•	•	•	•	•	•	•	•	•					•	•	•	•	
Riverstone Chalk	AROSRS14	Ceramic ***	•	•	•				•	•	•			•	•	•	•			•	•		•	
Riverstone Tundra	AROSRS40	Ceramic ***	•	•	•	•	•	•	•	•	•	•	•	•	•	•	•			•	•	•	•	
Stria Ash Stria Basalt	AROSMS13 AROSMS43	Ceramic *** Ceramic ***			•			•	•	•	•			•	•	•	•			•	•		•	
Stria Basait Stria Lava	AROSMS44	Ceramic ***	•	•	•	•	•	•	•	•	•	•	•	•	•	•	•			•	•	•	•	
Stria Rock	AROSMS33	Ceramic ***	•	•	•	•	•	•	•	•	•	•	•	•	•	•	•			•	•	•	•	
Stria Sand	AROSMS47	Ceramic ***	•	•	•				•	•	•	•	•	•	•	•				•		•	•	
Stria Sediment	AROSMS14	Ceramic ***	•	•	•	•	•	•	•	•	•	•	•	•	•	•	•			•	•	•	•	
Stria Volcanic	AROSMS42	Ceramic ***	•		-	•	•	•	•		•	•		•	•					•		•	•	
Travertine Honey Travertine Romano	AROSTV32 AROSTV33	Ceramic Ceramic	•	•	•	-	-		-		•	•		-	-		•	•	•		•	•		
Welsh Slate	AROSSL21	Riven Marble	•	•	•	•	•	•	•	•	•	•	•	•	•					•	•	•	•	
Worn Concrete	AROSTL39	Ceramic	•						•	•			•		•					•		•		

^{***} Also available in a Riven Marble finish

							,		/	Tile size	es (st	raigh	t grai	n) /	/	Plank	sizes	(stra	aight g	rain)	/ '	Cross	grain پاک	
tico Signati	ure Sl	napes &				/				5 (ar)	/				,8i)			rain)	Smine	JOHING!	Donn	
				305mt	/ h	21 1 1 1 1 1 1 1 1 1 1 1 1 1 1 1 1 1 1	at the	ا چي ^ئ ا	AST + THE A	124 236 1 10 1 10 1 10 1 10 1 10 1 10 1 10 1	(18) + A		to spirit	, †3e	186 ⁺ 100	3. 12.20m	, mei 1	5 nd 16	engthup	dhup nd	ndlend	, rup		
Abstract			/	205mit	, n S 7 m	N STAR	Cloud	127 to	10m 916	n 12201.	15mm	3, 1244	Q15mm	015171	\$\$\frac{1}{10}	9+12201	ard wit	Hr o wie	Str o with	ord width	/,0	John Patr	ains De	igidi.
Product Name	Product Code	Surface Finish	300	+ 30°	⁺ 451	+ ¹ 305	+ 4118	4x18	ATTO A	16+	31,70	, 18y	⁺ 229	+212 +22	10 +HO	Stat	ya.	ga.	ndar Stand	şi / çi	, IPPIII.	aying Be	POL BO	gers
Back to Black Envy	AR0ABB28	Tick				•						•	•			•	•							
Back to Black Vamp	AROABB22	Tick	•	•	•	•	•	•	•		•	•	•	•	•	•	•				•	•	•	
Bangkok	AROACF59	Ceramic			•						•	•		•							•			
Chroma Black	AR0ACH22		•*	•	•	•	•	•	•	•	•	•	•	•	•	•	•			•	•	•	•	
Chroma Blue	AR0ACH99	Ceramic	•*		•			•	•	•	•	•		•		•	•			•	•		•	
Chroma Gold	AR0ACH79	Ceramic	•*	•	•	•	•	•	•	•	•	•	•	•	•	•	•			•	•	•	•	
Composite Calcium	AROSGN11	Ceramic	•		•					•	•			•						•	•		•	
Composite Flint	AROSGN32	Ceramic	•	•	•	•	•	•	•	•	•	•	•	•	•					•	•	•	•	
Composite Pumice	AROSGN31	Ceramic	•		•					•	•			•						•				
Dublin	AR0ACF83	Ceramic	•	•	•	•	•	•	•	•	•	•	•	•	•					•	•	•	•	
Equator Flow	AR0AEQ13	Ceramic	•		•					•		•				•	•	•		•	•	•	•	
Equator Tide	AR0AEQ40	Ceramic	•	•	•			•		•	•	•	•			•	•	•	•	•	•	•	•	
Equator Wave	AR0AEQ39	Ceramic	•		•			•		•	•	•				•	•	•	•	•	•	•	•	
Fragment Abyss	AROSFR22	Riven Marble	•	•	•	•	•	•	•	•	•	•	•	•	•					•	•	•	•	
Fragment Astro	AROSFR33	Riven Marble	•			•			•	•	•			•	•					•		•	•	
Fragment Comet	AROSFR78	Riven Marble	•	•	•	•	•	•	•	•	•	•	•	•	•					•	•	•	•	
Fragment Nova	AROSFR11	Riven Marble	•		•			•		•		•		•	•					•	•	•	•	
Glint Orb	AR0AGG11	Ceramic	•	•	•	•	•	•	•	•	•	•	•	•	•					•	•	•	•	
Glint Void	AR0AGG22	Ceramic	•			•			•	•	•			•	•					•		•	•	
Helsinki	AR0ACF90	Ceramic	•	•	•	•	•	•	•	•	•	•	•	•	•					•	•	•	•	
Infinity Pulse	AR0A2048	Ceramic	•	•	•	•		•		•	•	•		•		•	•			•	•			
Infinity Spark	AR0A1131	Ceramic	•		•			•		•		•		•		•	•			•	•	•	•	
Infinity Strobe	AR0A3120	Ceramic	•		•			•		•	•	•		•		•	•			•	•	•	•	
Linear Chalk	AR0ALA11	Ceramic	•						•	•		•		•	•	•				•	•	•	•	
Linear Graphite	AROALA33	Ceramic	•	•		•			•	•				•	•	•				•		•	•	
Linear Metallic Spice	AROALA24	Ceramic	•							•				•		•				•			•	
Linear Metallic Steel	AROALA21	Ceramic	•	•		•			•	•				•	•	•				•		•	•	
Marcasite	AR0AMR30	Light Dimple	•																	•				
Marrakech	AR0ACF51	Ceramic	•	•		•			•	•				•	•					•		•	•	
Metal Foil	AROAME31	Dimple	•							•				•						•			•	
Metal Gold Leaf	AROAME71	Dimple	•		•	•	•	•	•	•	•	•		•	•					•	•	•	•	
Metal Pewter	AROAME39	Dimple	•							•				•						•			•	
Metal Shot	AR0AME33	Dimple	•		•	•	•	•	•	•	•	•		•	•					•	•	•	•	
Metal Tin	AR0AME32	Dimple	•		•			•		•		•		•						•	•			
Mica Mix Earth	AROSMM44	Ceramic	•	•		•			•	•				•	•					•		•	•	
Mica Mix Eggshell	AROSMM41	Ceramic	•		•			•		•		•		•						•	•			
Mumbai	AR0ACF98	Ceramic	•							•				•						•	•	•		
Napoli	AR0ACF75	Ceramic	•							•				•						•				
Paris	AR0ACF92	Ceramic	•		•				•	•	•	•		•						•	•			
Patina Atom	AR0APT33	Ceramic	•							•				•		•				•				
Patina Smalt	AR0APT22	Ceramic	•	•			•	•	•				•	•		•	•			•	•	•	•	
Patina Vapour	AR0APT31	Ceramic	•	•	•	•	•	•	•	•	•	•	•	•	•	•	•			•	•	•	•	
Rio	AR0ACF56	Ceramic	•	•	•		•	•	•			•	•	•						•	•	•	•	
Seoul	AR0ACF84	Ceramic	•	•	•	•	•	•	•	•	•	•	•	•						•	•	•	•	
Sevilla	AR0ACF64	Ceramic	•	•		•	•	•		•		•	•	•						•	•	•	•	
Shimmer Denim	AR0ASE39	Ceramic	•	•	•	•	•	•	•	•	•	•	•	•						•	•	•	•	
Shimmer Felt	AR0ASE34	Ceramic	•	•		•	•	•		•		•	•	•						•	•	•	•	
Shimmer Metal	AR0ASE33	Ceramic	•	•	•	•	•	•	•	•	•	•	•	•						•	•	•	•	
Umbra Dusk	AR0AUA24	Ceramic	•	•				•		•		•	•			•	•		•	•	•	•	•	
Umbra Eclipse	AR0AUA33	Ceramic	•	•	•			•		•	•	•	•			•	•	•	•	•	•	•	•	
Umbra Vail	A DOALIA 12	C:-																						

Please note all sizes and availability are correct at the time of press. Please contact your local Amtico flooring specialist for the latest information.

Umbra Veil

^{*} Tiles should be laid Broken Bond

				/	Straight	grain			/ c	ross grai	in
Stripping Product Name	Product Code	Surface Finish	343151111	(0.125 + 35") (0.125 + 35")	25 + 36 1 1 376 1	136" 13436" 135 15 16 16 16 16 16 16 16 16 16 16 16 16 16	3+316th	m. 0.125 + 2	8 1 36 1 36 1 1 1 1 1 1 1 1 1 1 1 1 1 1 1	,31916 136 136 137 137 137 137 137 137 137 137 137 137	1949 thin 0.18
American Oak	AROW7050	Tick			• •	•	•	•	•	•	•
Bronze	AR0AMP18	Tick	•	•	• •	•		•	•	•	•
Cirrus Air	AR0W8100	Tick		•	•	•	•	•	•	•	•
Concrete Pale	AROSCN30	Ceramic	•	•	• •	•		•	•	•	•
Fused Birch	AR0W7500	Tick		•	•	•	•	•	•	•	•
Gold	AR0AMP78	Tick	•	•	• •	•		•	•	•	•
Mirabelle Creme	AR0SMB14	Ceramic	•	•	•	•		•	•	•	•
Pure Plain Black	AR0APN22	Ceramic	•	•	• •	•		•	•	•	•
Pure Plain White	AR0APN11	Ceramic	•	•	•	•		•	•	•	•
Shimmer Denim	AR0ASE39	Ceramic	•	•	• •	•		•	•	•	•
Silver	AR0AMP38	Tick	•	•	•	•		•	•	•	•
Stria Basalt	AROSMS43	Ceramic	•	•	• •	•		•	•	•	•
Stria Sediment	AROSMS14	Ceramic	•	•	•	•		•	•	•	•
Stria Volcanic	AROSMS42	Ceramic	•	•	• •	•		•	•	•	•
Wenge Wood	AR0W7490	Tick		•	•	•	•	•	•	•	•
Wild Walnut	AR0W7620	Tick		•	• •	•	•	•	•	•	•

[•] Available from stock

You can also order non-standard widths from the Amtico Signature Collection.

[•] Lead times apply





Caring for your floor in four easy steps...

Amtico floors are made to last, so with just a little TLC you'll enjoy years of beauty beneath your feet.

Unlike a natural floor, LVT doesn't need regular buffing, polishing and refurbishment. In fact, it needs relatively little maintenance to keep it looking as good as new. Here's how to make the most of your floor...







Protect the surface Perfectly pristine

To keep your floor as immaculate as the day it was fitted, add protective felt feet or glides to your furniture. Included in your Amtico Starter Kit, they help reduce the risk of scratching your floor. Try increasing the contact area between your furniture and floor to spread the weight, which will also help to reduce the risk of dents.



Remove dust and dirt

Looking good

The key to maintaining any floor is to keep it clean, and the beauty of Amtico products is that there is very little maintenance required. Sweep frequently, mop occasionally and use an Amtico Entrance mat to reduce the chance of dirt and grime being walked onto your floor.



We recommend Amtico Floorcare
Maintainer for regular cleaning
with a standard string mop – this
will remove any marks that don't
disappear with a light sweep. For
full care advice, visit amtico.com or
your nearest Amtico retailer.



Spring clean Clean as a whistle

Once a year, or as and when required, do a deeper clean. Use Amtico Floorcare Stripper to remove any ingrained dirt – simply apply the prepared solution, leave for 10 minutes, then thoroughly rinse twice. Once the floor is dry, apply Amtico Floorcare Dressing for a fresh new look.

i

See full wear and care guide for further details. Available online at amtico.com



Your local retailer

Your local Amtico flooring specialist can help make your flooring dreams a reality.

Room Visualiser

Try the products and laying patterns that suit your home with our unique Room Visualiser.

Order samples

Order free samples in advance to see how they work in your space.

Technical support

For advice on installation, preparation and care for your floor call 02476 861 409 or email technical.support@amtico.com





amtico.com

0121 745 0800



Amtico Spacia offers a 25-year warranty. If the house is sold the warranty is transferable to the next and all subsequent owners, with a limit of 25 years from installation.

Amtico Form offers a 30-year warranty. If the house is sold the warranty is transferable to the next and all subsequent owners, with a limit of 30 years from installation.

The Amtico Signature warranty is for the lifetime of the purchaser. If the house is sold, the warranty is transferable to the next and all subsequent owners, with a limit of 35 years from installation.

The warranty means that in the event of 'wear-out' from normal foot traffic, the floor will be repaired free of charge. Wear-out means the removal of the pattern and colour from the Amtico floor caused by the removal of the protective wear layer. Damage caused by stains, spillages, burns, scratches, indentations, floods and any other accidents or abuse, as well as any reduction in the surface gloss due to normal wear and tear, is excluded from the guarantee.

Every effort is made to achieve accurate reproduction of products in this brochure; however, printing limitations can be misleading Selection of products should be made from actual samples. Samples are small pieces cut from standard tiles. They only give a general indication of the design. Tone and shading can vary slightly from batch to batch, and it is not possible to guarantee that the sample will exactly match the material supplied. The policy of the Company is one of continuous development and improvement and the right is reserved to add or delete from the range or change patterns without prior notification.

For more inspiration visit *amtico.com*

Amtico International

UK & European Sales Solar Park Southside Solihull West Midlands B90 4SH

Tel: 0121 745 0800 Email: info@amtico.com

MLIT.BRU.Z7.UAF.V1

